

V <sub>VRMS</sub>	$I_D = 30 \text{ A } (T_c = 94 ^{\circ}\text{C})$	$C_{max}$	$R_{min}$
V	Types	μF	Ω
	SKB 30/02A1		0,15
	SKB 30/04A1		0,3
	SKB 30/08A1		0,5
	SKB 30/12A1		0,75
	SKB 30/14A1		0,9
	SKB 30/16A1		1
	V	SKB 30/02A1 SKB 30/04A1 SKB 30/08A1 SKB 30/12A1 SKB 30/14A1	V Types μF  SKB 30/02A1  SKB 30/04A1  SKB 30/08A1  SKB 30/12A1  SKB 30/14A1

## Power Bridge Rectifiers

## **SKB 30**

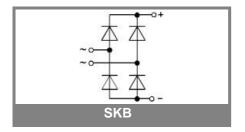
## **Features**

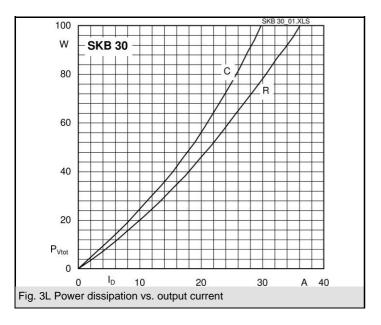
- Isolated metal case with screw terminals
- Blocking voltage up to 1600 V
- · High surge current
- · Easy chassis mounting
- UL recognized, file no. E 63 532

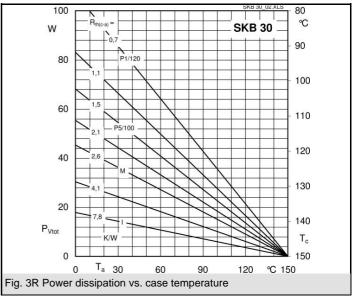
## **Typical Applications**

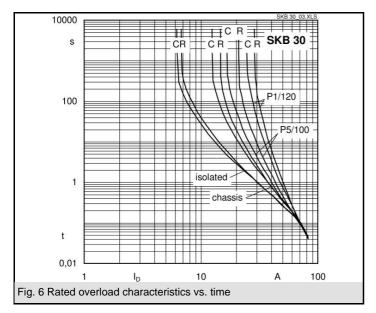
- Single phase rectifiers for power supplies
- Input rectifiers for variable frequency drives
- Rectifiers for DC motor field supplies
- Battery charger rectifiers
- Recommended snubber network: RC: 0.1  $\mu$ F, 50  $\Omega$  (P  $_{R}$  = 1 W)
- Freely suspended or mounted on an insulator
- 2) Mounted on a painted metal sheet of min. 250 x 250 x 1 mm

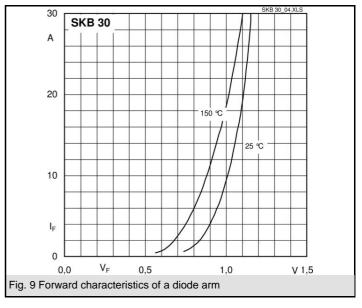
Symbol	Conditions	Values	Units
I <sub>D</sub>	T <sub>a</sub> = 45 °C, isolated <sup>1)</sup>	6,5	Α
	T <sub>a</sub> = 45 °C, chassis <sup>2)</sup>	15	Α
I <sub>DCL</sub>	T <sub>a</sub> = 45 °C, isolated <sup>1)</sup>	6	Α
	T <sub>a</sub> = 45 °C, chassis <sup>2)</sup>	13	Α
I <sub>FSM</sub>	T <sub>vi</sub> = 25 °C, 10 ms	370	Α
	T <sub>vi</sub> = 150 °C, 10 ms	320	Α
i²t	T <sub>vi</sub> = 25 °C, 8,3 10 ms	680	A²s
	T <sub>vj</sub> = 150 °C, 8,3 10 ms	500	A²s
V <sub>F</sub>	T <sub>vi</sub> = 25°C, I <sub>F</sub> = 150 A	max. 2,2	V
V <sub>(TO)</sub>	T <sub>vi</sub> = 150°C	0,85	V
r <sub>T</sub>	T <sub>vi</sub> = 150°C	12	mΩ
$I_{RD}$	$T_{vj} = 25^{\circ}C, V_{RD} = V_{RRM}$	300	μΑ
$I_{RD}$	$T_{vj}^{3} = 150^{\circ}C, V_{RD} = V_{RRM}$	5	mA
t <sub>rr</sub>	$T_{v_i} = 25^{\circ}C$	25	μs
$f_G$		2000	Hz
R <sub>th(j-a)</sub>	isolated <sup>1)</sup>	8,5	K/W
	chassis <sup>2)</sup>	3,3	K/W
$R_{th(j-c)}$	total	0,7	K/W
R <sub>th(c-s)</sub>	total	0,1	K/W
$T_{vj}$		- 40 <b>+</b> 150	°C
T <sub>stg</sub>		- 55 <b>+</b> 150	°C
V <sub>isol</sub>	a. c. 50 60 Hz; r.m.s.; 1 s / 1 min.	3000 / 2500	V~
M <sub>s</sub>	to heatsink	5 ± 15 %	Nm
M <sub>t</sub>	to terminals	1,5 ± 15 %	Nm
m		125	g
Fu		25	А
Case		G 12	

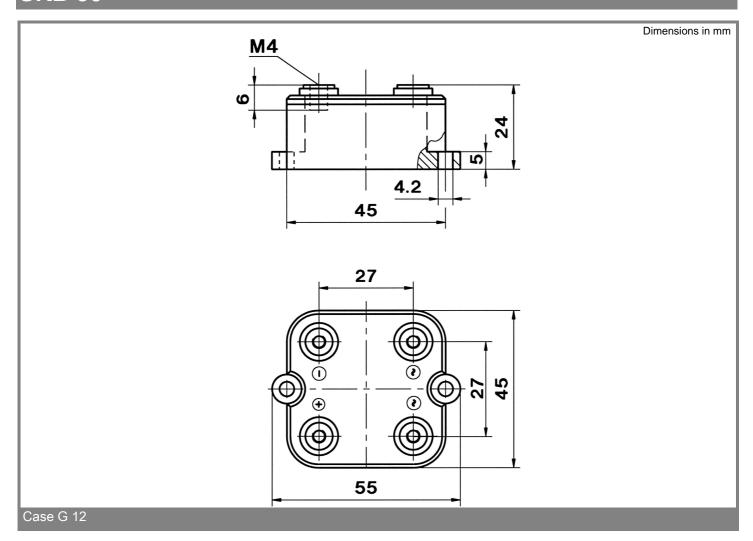












This technical information specifies semiconductor devices but promises no characteristics. No warranty or guarantee expressed or implied is made regarding delivery, performance or suitability.